BELKIN. KVM Switch

Control up to four PS/2 computers using one monitor, keyboard and mouse



Quick Installation Guide



Introduction

This sheet will guide you through the basic steps needed to install the KVM Switch. If you have any problems during installation, please refer to the User Manual.

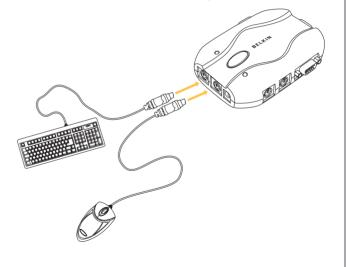


You will need the following items to install the KVM Switch:

- KVM Switch
- One (each) keyboard, monitor, and mouse
- One KVM cable kit per computer installed (included)

Connecting the Keyboard, Video, and Mouse to the Console Ports on the Switch

- 1. Power down all computers.
- 2. Connect your PS/2-type keyboard and mouse to the KEYBOARD and MOUSE ports located on the side panels of your Switch.



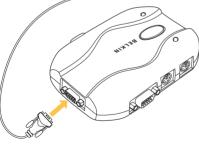




Connecting the Keyboard, Video, and Mouse to the Console Ports on the Switch

3. Take the video cable that is attached to your monitor and connect it to the VGA OUT port located on the side of the Switch.





Connecting Computers to the KVM Switch

 Using an OmniView KVM Cable kit, take the VGA cable and connect the male end of the cable to the VGA port on the first computer. Connect the female end to the VGA 1 port on the side of the Switch.





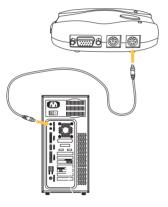
2. Connect one end of the PS/2 keyboard KVM cable to the keyboard port on the computer and the other end to the KEYBOARD 1 port on the side of the Switch.





Connecting Computers to the KVM Switch

Connect one end of the PS/2 mouse KVM cable to the mouse port on your computer and the other end to the MOUSE 1 port on the side of the Switch.



Repeat Steps 1 through 3 for each additional computer to be connected to the Switch, connecting them to the corresponding CPU ports on the side.

Power on your Computers

You are now ready to use your Switch.

Please refer to your User Manual for additional information.





BELKIN®

KVM Switch

BELKIN®

www.belkin.com

Belkin Ltd.

Express Business Park • Shipton Way Rushden • NN10 6GL • United Kingdom Tel: +44 (0) 1933 35 2000

Fax: +44 (0) 1933 31 2000

Belkin B.V.

Starparc Building . Boeing Avenue 333 1119 PH Schiphol-Rijk • The Netherlands Tel: +31 (0) 20 654 7300

Europe: 00 800 223 55 460

Belkin Tech Support

Fax: +31 (0) 20 654 7349

© 2004 Belkin Corporation, All rights reserved. All trade names are registered trademarks of respective manufacturers listed.

P74712uk

Belkin GmbH

Hanebergstrasse 2 80637 Munich . Germany Tel: +49 (0) 89 143405 0 Fax: +49 (0) 89 143405 100

Belkin SAS

5 Rue du Petit Robinson • 3ème étage 78350 Jouv en Josas • France Tel: +33 (0) 1 34 58 14 00 Fax: +33 (0) 1 39 46 62 89

